

Large Synoptic Survey Telescope (LSST)


# Data Management System (DMS) Requirements

**Gregory Dubois-Felsmann** 

LSE-61

Latest Revision: 2017-06-30

This LSST document has been approved as a Content-Controlled Document. Its contents are subject to configuration control and may not be changed, altered, or their provisions waived without prior approval. If this document is changed or superseded, the new document will retain the Handle designation shown above. The control is on the most recent digital document with this Handle in the LSST digital archive and not printed versions.



# **Change Record**

Version	Date	Description	Owner name
0.1	2007	Initial version	G. Dubois-Felsmann
0.5	2009 Feb	Approved as a content-controlled document by the CCB.	G. Dubois-Felsmann
1.0	2011-06-28	Captured DM Functional Requirements Specification as version 1 of new document LSE-61.	G. Dubois-Felsmann
1.1	2011-08-03	Requirements numbering applied. Original numbering preserved for a transition period.	G. Dubois-Felsmann
2.0	2013-10-08	Extensive reorganization and partial rewrite; corresponds to CVS revision 1.44 in SysArch.	D. Shaw, M. Juric, G. Dubois-Felsmann
2.0.1	2013-10-08	Corrections affecting DMS-REQ-0176, -0267, -0268, -0287, and the creation of -0317. CVS revision 1.45.	G. Dubois-Felsmann
2.0.2	2013-10-08	Incorrect statements removed from Discussion in DMS-REQ-0271 and DMS-REQ-0283, many typos corrected. CVS revision 1.46.	G. Dubois-Felsmann
3.0	2016-02-01	Incorporation of LCR-188 (addition of DMS-REQ-0318 Data Management Unscheduled Downtime)	G. Dubois-Felsmann, and B. Selvy
4.0	2017-06-30	Incorporation of LCR-962. Flowdown from LSE-163. Remove DMS-REQ-0006.	T. Jenness

Document source location: MagicDraw SysML

Version from source repository: 240




# **Contents**


1	υat	a Prod	ucts	2
	1.1	Genei	ral Considerations	2
		1.1.1	Data Availability	2
		1.1.2	Measurements in catalogs	2
		1.1.3	Computing Derived Quantities	3
		1.1.4	Denormalizing Database Tables	3
		1.1.5	Maximum Likelihood Values and Covariances	3
		1.1.6	Storing Approximations of Per-pixel Metadata	4
	1.2	Data /	Acquisition	4
		1.2.1	Raw Image Assembly	4
		1.2.2	Raw Science Image Data Acquisition	4
		1.2.3	Raw Science Image Metadata	5
		1.2.4	Crosstalk Corrected Science Image Data Acquisition	5
		1.2.5	Wavefront Sensor Data Acquisition	6
		1.2.6	Guider Calibration Data Acquisition	6
	1.3	Level	1 Data Products	7
		1.3.1	Nightly Data Accessible Within 24 hrs	7
		1.3.2	Processed Visit Images	7
		1.3.3	Difference Exposures	10
		1.3.4	Exposure Catalog	11
		1.3.5	DIASource Catalog	12
		1.3.6	Faint DIASource Measurements	13
		1.3.7	Characterizing Variability	13
		1.3.8	DIAObject Catalog	14




	1.3.9	SSObject Catalog	15
	1.3.10	Calculating SSObject Parameters	15
	1.3.11	DIAForcedSource Catalog	15
	1.3.12	Matching DIASources to Objects	16
	1.3.13	Alert Content	16
	1.3.14	Level 1 Data Quality Report Definition	17
	1.3.15	Level 1 Performance Report Definition	17
	1.3.16	Level 1 Calibration Report Definition	18
	1.3.17	Regenerating L1 Data Products During Data Release Processing	18
1.4	Level 2	2 Data Products	18
	1.4.1	Persisting Data Products	18
	1.4.2	Source Catalog	19
	1.4.3	Object Catalog	19
	1.4.4	Associate Sources to Objects	20
	1.4.5	Deep Detection Coadds	21
	1.4.6	Template Coadds	21
	1.4.7	Multi-band Coadds	22
	1.4.8	Best Seeing Coadds	22
	1.4.9	PSF-Matched Coadds	23
	1.4.10	Detecting faint variable objects	23
	1.4.11	Targeted Coadds	23
	1.4.12	Coadd Image Method Constraints	24
	1.4.13	Provide PSF for Coadded Images	24
	1.4.14	Coadded Image Provenance	25
	1.4.15	Coadd Source Catalog	25




		1.4.16	Forced-Source Catalog	26
		1.4.17	Tracking Characterization Changes Between Data Releases	26
		1.4.18	Produce Images for EPO	27
		1.4.19	All-Sky Visualization of Data Releases	27
	1.5	Calibr	ation Data Products	27
		1.5.1	Calibration Data Products	28
		1.5.2	Calibration Image Provenance	28
		1.5.3	Bad Pixel Map	29
		1.5.4	Bias Residual Image	29
		1.5.5	Crosstalk Correction Matrix	29
		1.5.6	Dark Current Correction Frame	30
		1.5.7	Monochromatic Flatfield Data Cube	30
		1.5.8	Illumination Correction Frame	31
		1.5.9	Fringe Correction Frame	31
	1.6	Specia	al Programs	32
		1.6.1	Processing of Data From Special Programs	32
		1.6.2	Level 1 Processing of Special Programs Data	32
		1.6.3	Constraints on Level 1 Special Program Products Generation	33
		1.6.4	Special Programs Database	33
2	Pro	ductio	ns	33
	2.1	Query	Repeatability	33
	2.2	Uniqu	eness of IDs Across Data Releases	34
	2.3	Select	ion of Datasets	34
	2.4	Proce	ssing of Datasets	35
	2.5	Trans	parent Data Access	35



2.6	Alert I	Production	35
	2.6.1	Level-1 Production Completeness	36
	2.6.2	Calibration Images Available Within Specified Time	36
	2.6.3	Transient Alert Distribution	37
	2.6.4	Alert Filtering Service	37
	2.6.5	Level 1 Source Association	38
	2.6.6	SSObject Precovery	39
	2.6.7	DIASource Precovery	39
	2.6.8	Use of External Orbit Catalogs	40
	2.6.9	Solar System Objects Available Within Specified Time	40
	2.6.10	Generate Data Quality Report Within Specified Time	41
	2.6.11	Generate DMS Performance Report Within Specified Time	41
	2.6.12	Generate Calibration Report Within Specified Time	42
2.7	Calibr	ation Production	42
	2.7.1	Calibration Production Processing	42
2.8	Data F	Release Production	42
	2.8.1	Associating Objects across data releases	43
2.9	Level	3 Production	43
	2.9.1	Access Controls of Level 3 Data Products	43
	2.9.2	Level 3 Data Import	43
	2.9.3	DAC resource allocation for Level 3 processing	44
	2.9.4	Level 3 Data Product Self Consistency	44
	2.9.5	Provenance for Level 3 processing at DACs	44
	2.9.6	Software framework for Level 3 catalog processing	45
	2.9.7	Software framework for Level 3 image processing	45



3	Soft	tware		46
	3.1	Softwa	are Architecture to Enable Community Re-Use	46
	3.2	Applic	cations Software	46
		3.2.1	Simulated Data	46
		3.2.2	Pre-cursor, and Real Data	47
		3.2.3	Image Differencing	47
		3.2.4	Provide Source Detection Software	47
		3.2.5	Provide Calibrated Photometry	48
		3.2.6	Provide Astrometric Model	48
		3.2.7	Provide Beam Projector Coordinate Calculation Software	49
		3.2.8	Enable a Range of Shape Measurement Approaches	49
		3.2.9	Provide User Interface Services	49
	3.3	Middle	eware Software	50
		3.3.1	DMS Initialization Component	50
		3.3.2	Provide Data Access Services	50
		3.3.3	Provide Image Access Services	52
		3.3.4	Control of Level-1 Production	52
		3.3.5	Provide Pipeline Execution Services	53
		3.3.6	Provide Pipeline Construction Services	54
		3.3.7	Unique Processing Coverage	55
4	Faci	ilities		55
	4.1	Data A	Archive	55
		4.1.1	Raw Data Archiving Reliability	55
		4.1.2	Keep Historical Alert Archive	56
		4.1.3	Un-Archived Data Product Cache	56
			Cirrie and Batter roduct cather in the second secon	50



	4.1.4	Regenerate Un-archived Data Products	57
	4.1.5	Level 1 Data Product Access	57
	4.1.6	Level 1 & 2 Catalog Access	58
	4.1.7	Provide Engineering & Facility Database Archive	58
	4.1.8	Catalog Queries	58
	4.1.9	Logging of catalog queries	59
	4.1.10	Providing a Precovery Service	59
	4.1.11	Catalog Export Formats	60
	4.1.12	Maintain Archive Publicly Accessible	60
4.2	Comp	utational Infrastructure	61
	4.2.1	Data Management Unscheduled Downtime	61
	4.2.2	Optimization of Cost, Reliability and Availability in Order	62
	4.2.3	Compute Platform Heterogeneity	62
	4.2.4	Pipeline Throughput	62
	4.2.5	Pipeline Availability	63
	4.2.6	Re-processing Capacity	63
	4.2.7	Temporary Storage for Communications Links	64
	4.2.8	Infrastructure Sizing for "catching up"	64
	4.2.9	Incorporate Fault-Tolerance	64
	4.2.10	Incorporate Autonomics	65
4.3	Summ	nit Facility	65
	4.3.1	Summit Facility Data Communications	65
	4.3.2	Prefer Computing and Storage Down	66
	4.3.3	DMS Communication with OCS	66
4.4	Summ	nit to Base	66



	4.4.1	Summit to Base Network	66
	4.4.2	Summit to Base Network Availability	67
	4.4.3	Summit to Base Network Reliability	67
	4.4.4	Summit to Base Network Secondary Link	68
	4.4.5	Summit to Base Network Ownership and Operation	68
4.5	Base I	Facility	69
	4.5.1	Base Facility Infrastructure	69
	4.5.2	Base Facility Temporary Storage	69
	4.5.3	Base Facility Co-Location with Existing Facility	70
	4.5.4	Commissioning Cluster	70
4.6	Base t	to Archive	70
	4.6.1	Base to Archive Network	70
	4.6.2	Base to Archive Network Availability	71
	4.6.3	Base to Archive Network Reliability	71
	4.6.4	Base to Archive Network Secondary Link	72
4.7	Archiv	ve Center	72
	4.7.1	Archive Center	72
	4.7.2	Archive Center Disaster Recovery	73
	4.7.3	Archive Center Co-Location with Existing Facility	73
4.8	Archiv	ve to Data Access Center	73
	4.8.1	Archive to Data Access Center Network	73
	4.8.2	Archive to Data Access Center Network Availability	74
	4.8.3	Archive to Data Access Center Network Reliability	74
	4.8.4	Archive to Data Access Center Network Secondary Link	75
4.9	Data A	Access Center	75
	4.9.1	Data Access Centers	75



4.9.2	Data Access Center Simultaneous Connections	75
4.9.3	Access to catalogs for external Level 3 processing	76
4.9.4	Access to images for external Level 3 processing	76
4.9.5	Access to input catalogs for DAC-based Level 3 processing	76
4.9.6	Access to input images for DAC-based Level 3 processing	77
4.9.7	Federation with external catalogs	77
4.9.8	Data Access Center Geographical Distribution	77
4.9.9	No Limit on Data Access Centers	78

# Data Management System (DMS) Requirements

This document contains the top-level requirements for the Data Management subsystem of the LSST, when combined with the Data Management-related requirements in the LSST System Requirements (LSR, LSE-29) and Observatory System Specifications (OSS, LSE-30).

# **Supporting Documents**

- 1. LSST Science Requirements Document (document LPM-17)
- 2. LSST System Requirements (document LSE-29)
- 3. LSST Observatory System Specifications (document LSE-30)
- 4. LSST Document Tree (document LSE-39)

#### **Definition of Terms:**

In this document a **requirement** refers to a declaration of a specified function or quantitative performance that the delivered system or subsystem must meet. It is a statement that identifies a necessary attribute, capability, characteristic, or quality of a system in order for the delivered system or subsystem to meet a derived or higher requirement, constraint, or function.


This document uses the term **specification(s)** to mean one or more performance parameter(s) being established by a requirement that the delivered system or subsystem must meet.

An *attribute* specifies a quantitative performance *parameter* in the context of the SysML based SysArch model used to generate this document.

A **constraint** is used to refer to an external limitation imposed on a delivered item under which it must meet its requirements (e.g., the survey performance must be met under the constraint of the historical weather pattern of the chosen site). A constraint in not a characteristic the system or subsystem itself possesses.

#### Verb Usage:

Statements of need, requirements, and constraints are written using one of three verbs that have a specific meaning with respect to verification. All statements in this specification that



convey operational, functional, or performance needs, requirements, constraints, or goals on the LSST system will contain one of these three verbs.

- **Will** A statement of fact. Will statements document something that will occur through the course of normal design practice, project process, etc. These statements do not get formally verified.
- **Should** A goal. Should statements document a stretch goal. A should statement is typically partnered with a shall statement. Should statements do not get formally verified.
- **Shall** A requirement that gets formally verified. Shall statements document critical requirements that must be verified through inspection, demonstration, analysis, or test during the verification phase of the project to ensure objectively that the as-built design meets the requirement.

# 1 Data Products

#### 1.1 General Considerations

# 1.1.1 Data Availability

**ID:** DMS-REQ-0346

**Specification:** All raw data used to generate any public data product (raw exposures, calibration frames, telemetry, configuration metadata, etc.) shall be kept and made available for download.


Derived from Requirements:

OSS-REQ-0004: The Archive Facility OSS-REQ-0167: Data Archiving

OSS-REQ-0313: Telemetry Database Retention

# 1.1.2 Measurements in catalogs

**ID:** DMS-REQ-0347



**Specification:** All catalogs shall record source measurements in flux units.

**Discussion:** Difference measurements can go negative and in multi-epoch surveys averaging of fluxes rather than magnitudes is required. This requirement does not preclude making magnitudes available where appropriate.

#### 1.1.3 Computing Derived Quantities

**ID: DMS-REQ-0331** 

**Specification:** Common derived quantities shall be made available to end-users by either providing pre-computed columns or providing functions that can be used dynamically in queries. These should at least include the ability to calculate the reduced chi-squared of fitted models and make it as easy as possible to calculate color-color diagrams.

**Discussion:** Example quantities include those used to assess model fit quality or those required for calculating color-magnitude diagrams. Care should be taken to name the derived columns in a clear unambiguous way.

#### 1.1.4 Denormalizing Database Tables

**ID:** DMS-REQ-0332

**Specification:** The database tables shall contain views presented to the users that will be appropriately denormalized for ease of use.

#### 1.1.5 Maximum Likelihood Values and Covariances

**ID:** DMS-REQ-0333

**Specification:** Quantities delivered by all measurement algorithms shall include maximum likelihood values and covariances.

**Discussion:** Algorithms for which such values are impossible, will be documented explicitly to declare that the values are unavailable.



# 1.1.6 Storing Approximations of Per-pixel Metadata

**ID:** DMS-REQ-0326

**Specification:** Image depth and mask information shall be available in a parametrized approximate form in addition to a full per-pixel form.

**Discussion:** This parametrization could be in formats such as MOC, Mangle polygons or STC regions.

# 1.2 Data Acquisition

#### 1.2.1 Raw Image Assembly

**ID:** DMS-REQ-0024

**Specification:** The DMS shall assemble the combination of raw exposure data from all the readout channels from a single Sensor to form a single image for that sensor. The image data and relevant exposure metadata shall be integrated into a standard format suitable for down-stream processing, archiving, and distribution to the user community.

**Discussion:** Relevant exposure metadata are those that define the observing context, telescope and instrument configuration, and provenance.

Derived from Requirements:

OSS-REQ-0114: Acquisition of Science Sensor data


OSS-REQ-0129: Exposures (Level 1)

#### 1.2.2 Raw Science Image Data Acquisition

**ID:** DMS-REQ-0018

**Specification:** The DMS shall acquire raw Exposure data from the Camera science sensors during normal operations, calibration data collection, and in any other required engineering modes.

**Discussion:** The manner of data acquisition is a matter for the DM-Camera ICDs, LSE-69 and



LSE-68, in this area.

Derived from Requirements:

OSS-REQ-0114: Acquisition of Science Sensor data

# 1.2.3 Raw Science Image Metadata

ID: DMS-REQ-0068

**Specification:** For each raw science image, the DMS shall store image metadata including at least:

- Time of exposure start and end, referenced to TAI, and DUT1
- Site metadata (site seeing, transparency, weather, observatory location)
- Telescope metadata (telescope pointing, active optics state, environmental state)
- Camera metadata (shutter trajectory, wavefront sensors, environmental state)

Derived from Requirements:

OSS-REQ-0122: Provenance

DMS-REQ-0066: Keep Exposure Archive


OSS-REQ-0171: Engineering and Facilities Data

# 1.2.4 Crosstalk Corrected Science Image Data Acquisition

ID: DMS-REQ-0022

**Specification:** The DMS shall acquire crosstalk corrected exposure data from the Camera science sensors, during normal survey operations and in any other required operating modes.

**Discussion:** The manner of data acquisition is a matter for the DM-Camera ICD in this area. It may be different for that for the raw science sensor data, as it is subject to quite different latency and reliability requirements.



This data is the input to the main Alert Production pipelines. It is not planned to be archived.

Derived from Requirements:

OSS-REQ-0114: Acquisition of Science Sensor data OSS-REQ-0127: Level 1 Data Product Availability

#### 1.2.5 Wavefront Sensor Data Acquisition

ID: DMS-REQ-0020

**Specification:** The DMS shall acquire raw exposure data from the Camera wavefront sensors, during normal survey operations and in any other required operating modes.

**Discussion:** The details of this are a matter for the DM-Camera ICD in this area. However, these data should be identical in format and in mode of acquisition to the raw science sensor data.

There is no currently established requirement for the acquisition or archiving of any raw guider sensor data.

Derived from Requirements:

OSS-REQ-0316: Wavefront Sensor Data


# 1.2.6 Guider Calibration Data Acquisition

**ID: DMS-REQ-0265** 

**Specification:** The DMS shall acquire raw, full-frame exposures from the camera guider sensors during calibration. The DMS shall produce calibration data products for the guide sensors.

Derived from Requirements:

OSS-REQ-0194: Calibration Exposures Per Day



#### 1.3 Level 1 Data Products

# 1.3.1 Nightly Data Accessible Within 24 hrs

ID: DMS-REQ-0004

**Specification:** With the exception of alerts and Solar System Objects, all Level 1 Data Products shall be made public within time **L1PublicT** (LSR-REQ-0104) of the acquisition of the raw image data. Alerts shall be made available within time **OTT1** (LSR-REQ-0101) from the conclusion of readout of the raw exposures used to generate each alert to the distribution of the alert to community distribution mechanisms. Solar System Object orbits shall, on average, be calculated before the following night's observing finishes and the results shall be made available within time **L1PublicT** of those calculations being completed.

**Discussion:** Because of the processing flow of SSObject orbit determination, meeting the base 24-hours-after-data-acquisition requirement would be far more challenging than for the other L1 Data Products, but the system throughput has to be good enough such that a back log can not build up.

Description	Value	Unit	Name
Maximum time from the acquisition of science	24	hour	L1PublicT
data to the public release of associated Level 1			
Data Products (except alerts)			
The latency of reporting optical transients follow-	1	minute	OTT1
ing the completion of readout of the last image of			
a visit			

#### *Derived from Requirements:*


DMS-REQ-0003: Create and Maintain Science Data Archive

OSS-REQ-0127: Level 1 Data Product Availability

#### 1.3.2 Processed Visit Images

**ID:** DMS-REQ-0069

**Specification:** The DMS shall produce Processed Visit Images, in which the corresponding raw



sensor array data has been trimmed of overscan and corrected for instrumental signature. Images obtained in pairs during a standard visit are combined.

**Discussion:** Processed science exposures are not archived, and are retained for only a limited time to facilitate down-stream processing. They will be re-generated for users on-demand using the latest processing software and calibrations.

This aspect of the processing for Special Programs data is specific to each program.

*Derived from Requirements:* 

OSS-REQ-0129: Exposures (Level 1)

# 1.3.2.1 Background Model Calculation

**ID:** DMS-REQ-0327

**Specification:** The DMS shall derive and persist a background model (both due to night sky and astrophysical) for each visit image, per CCD.

Derived from Requirements:

OSS-REQ-0056: System Monitoring & Diagnostics

# 1.3.2.2 Generate Photometric Zeropoint for Visit Image

**ID: DMS-REQ-0029** 

**Specification:** The DMS shall derive and persist a photometric zeropoint for each visit image, per CCD.

Derived from Requirements:

DMS-REQ-0090: Generate Alerts

OSS-REQ-0056: System Monitoring & Diagnostics OSS-REQ-0152: Level 1 Photometric Zero Point Error



# 1.3.2.3 Generate PSF for Visit Images

**ID:** DMS-REQ-0070

**Specification:** The DMS shall determine a characterization of the PSF for any specified location in Processed Visit Images.

*Derived from Requirements:* 

DMS-REQ-0116: Extended Object Shape Parameters OSS-REQ-0056: System Monitoring & Diagnostics

# 1.3.2.4 Generate WCS for Visit Images

ID: DMS-REQ-0030

**Specification:** The DMS shall generate and persist a WCS for each visit image. The absolute accuracy of the WCS shall be at least **astrometricAccuracy** in all areas of the image, provided that there are at least **astrometricMinStandards** astrometric standards available in each CCD.

**Discussion:** The World Coordinate System for visits will be expressed in terms of a FITS Standard representation, which provides for named metadata to be interpreted as coefficients of one of a finite set of coordinate transformations.

Description		Unit	Name
Absolute accuracy of the WCS across the focal	50	milliarc-	astrometricAccuracy
plane (approximately one-quarter of a pixel).		second	
Minimum number of astrometric standards per	5	integer	astrometricMinStandards
CCD.			

*Derived from Requirements:* 

DMS-REQ-0104: Produce Co-Added Exposures



DMS-REQ-0090: Generate Alerts

OSS-REQ-0162: Level 2 Catalog Accuracy OSS-REQ-0149: Level 1 Catalog Precision

# 1.3.2.5 Documenting Image Characterization

**ID: DMS-REQ-0328** 

**Specification:** The persisted format for Processed Visit Images shall be fully documented, and shall include a description of all image characterization data products.

**Discussion:** This will allow the community to use them to increase understanding of LSST images and derived LSST catalogs.

# 1.3.2.6 Processed Visit Image Content

**ID:** DMS-REQ-0072


**Specification:** Processed visit images shall include the corrected science pixel array, an integer mask array where each bit-plane represents a logical statement about whether a particular detector pathology affects the pixel, a variance array which represents the expected variance in the corresponding science pixel, and a representation of the spatially varying PSF that applies over the extent of the science array. These images shall also contain metadata that map pixel to world (sky) coordinates (the WCS) as well as metadata from which photometric measurements can be derived.

Derived from Requirements:

DMS-REQ-0066: Keep Exposure Archive OSS-REQ-0129: Exposures (Level 1)

#### 1.3.3 Difference Exposures

**ID:** DMS-REQ-0010



**Specification:** The DMS shall create a Difference Exposure from each Processed Visit Image by subtracting a re-projected, scaled, PSF-matched Template Image in the same passband.

**Discussion:** Difference Exposures are not archived, and are retained for only a limited time to facilitate Alert processing. They can be re-generated for users on-demand.

#### *Derived from Requirements:*

OSS-REQ-0129: Exposures (Level 1)

DMS-REQ-0011: Produce Difference Sources

DMS-REQ-0033: Provide Source Detection Software

# 1.3.3.1 Difference Exposure Attributes

**ID:** DMS-REQ-0074

**Specification:** For each Difference Exposure, the DMS shall store: the identify of the input exposures and related provenance information, and a set of metadata attributes including at least a representation of the PSF matching kernel used in the differencing.

#### *Derived from Requirements:*

DMS-REQ-0066: Keep Exposure Archive

OSS-REQ-0122: Provenance

# 1.3.4 Exposure Catalog

**ID:** DMS-REQ-0266

**Specification:** The DMS shall create an Exposure Catalog containing information for each exposure that includes the exposure date/time and duration, properties of the filter used, dome and telescope pointing and orientation, status of calibration apparatus, airmass and zenith distance, telescope and dome status, environmental information, and information regarding each sensor including an ID, its location in the focal plane, electronic configuration, and WCS.

#### Derived from Requirements:

OSS-REQ-0130: Catalogs (Level 1)

# 1.3.5 DIASource Catalog

**ID:** DMS-REQ-0269


**Specification:** The DMS shall construct a catalog of all Sources detected on Difference Exposures with SNR > transSNR. For each Difference Source (DIASource), the DMS shall be able to provide the identity of the Difference Exposure from which it was derived; the identity of the associated SSObject, if any; the identity of the parent Source from which this DIASource has been deblended, if any. The DMS shall also measure and record a set of attributes for each DIASource including at least: epoch of the observation, focal plane position centroid and error (pixel), sky position and associated error (radec), SNR of the detection; calibrated PS flux and associated error; likelihood of the observed data given the PS model; calibrated aperture flux and associated error; calibrated flux and associated error for a trailed source model, and length and angle of the trail; flux and associated parameters for a dipole model; parameters of an adaptive shape measurement and associated error; a measure of source extendedness; the estimated background at the position of the object in the template image with associated uncertainty; a measure of spuriousness; and flags indicating problems encountered while computing the aforementioned attributes. The DMS shall also determine and record measurements on the Calibrated exposure the following: calibrated flux and associated error for the source as measured on the Visit image.

Description	Value	Unit	Name
The signal-to-noise ratio in single-visit difference	5	TBD	transSNR
images above which all optical transients are to be			
reported.			

Derived from Requirements:

OSS-REQ-0130: Catalogs (Level 1)

DMS-REQ-0270: Faint DIASource Measurements



#### 1.3.6 Faint DIASource Measurements

**ID:** DMS-REQ-0270

**Specification:** The DMS shall be able to measure and store DIASources fainter than **transSNR** that satisfy additional criteria. A limited number of such sources shall be made to enable monitoring of DIA quality.

**Discussion:** Some individual faint sources may be of high significance, such as a potentially hazardous asteroid.

Description	Value	Unit	Name
The signal-to-noise ratio in single-visit difference	5	TBD	transSNR
images above which all optical transients are to be			
reported.			

Derived from Requirements:

OSS-REQ-0166: Alert Completeness and Purity

# 1.3.7 Characterizing Variability

**ID:** DMS-REQ-0319

**Specification:** For alert production, DIAObject variability characterization shall include data collected during the time period from the present to at least **diaCharacterizationCutoff** in the past.

**Discussion:** These measurements can come from the live L1 database. For level 1 processing during Data Release Production, all data should be used for characterization.

Description	Value	Unit	Name
Time-period to use for characterizing variability in	1	year	diaCharacterizationCutoff
L1 system.			



# 1.3.8 DIAObject Catalog

**ID:** DMS-REQ-0271

**Specification:** The DMS shall construct a catalog of all astrophysical objects identified through difference image analysis (DIAObjects). The DIAObject entries shall include metadata attributes including at least: a unique identifier; the identifiers of the **diaNearbyObjMaxStar** nearest stars and **diaNearbyObjMaxGalaxy** nearest galaxies in the Object catalog lying within **diaNearbyObjRadius**, the probability that the DIAObject is the same as the nearby Object; and a set of DIAObject properties.

Description	Value	Unit	Name
Maximum number of nearby galaxies that can be	3	integer	diaNearbyObjMaxGalaxy
associated with a DIASource.			
Maximum number of stars that can be associated	3	integer	diaNearbyObjMaxStar
with a DIASource.			
Radius within which an Object is considered to be	60	arcsec-	diaNearbyObjRadius
near, and possibly coincident with, the DIASource.		ond	

Derived from Requirements:


OSS-REQ-0130: Catalogs (Level 1)

#### 1.3.8.1 DIAObject Attributes

**ID:** DMS-REQ-0272

**Specification:** For each DIAObject the DMS shall store summary attributes including at least: sky position at the time of the observation; astrometric attributes including proper motion, parallax and related errors; point-source magnitude in each passband and related error; weighted mean forced-photometry flux and related error; periodic and non-periodic variability measures; and flags that encode special conditions encountered in measuring the above quantities.

Derived from Requirements:



OSS-REQ-0130: Catalogs (Level 1)

# 1.3.9 SSObject Catalog

**ID:** DMS-REQ-0273

**Specification:** The DMS shall produce a catalog of all Solar System Objects (SSObjects) that have been identified via Moving Object Processing. The SSObject catalog shall include for each entry attributes including at least the following: Osculating orbital elements and associated uncertainties, minimum orbit intersection distance (MOID), mean absolute magnitude and slope parameter per band and associated errors, and flags that describe conditions of the description.

**Discussion:** The magnitude and angular velocity limits for identifying SSObjects are TBD. These limits may be driven more by computational resource constraints than by the raw reach of the collected data. The software may well be capable of exceeding the required limits, but at an unacceptable cost. The slope parameter will be poorly constrained until later in the survey. A baseline algorithm and acceptance criteria should be developed prior to verification.

*Derived from Requirements:* 

OSS-REQ-0130: Catalogs (Level 1)

# 1.3.10 Calculating SSObject Parameters

**ID:** DMS-REQ-0323

**Specification:** The LSST database shall provide functions to compute, for every SSObject, the phase angle for every observation, and the reduced and absolute asteroid magnitudes in all LSST bands.

# 1.3.11 DIAForcedSource Catalog

**ID:** DMS-REQ-0317

**Specification:** The DMS shall create a DIAForcedSource Catalog, consisting of measured fluxes

for entries in the DIAObject Catalog on Difference Exposures. Measurements for each forced-source shall include the DIAObject and visit IDs, the modeled flux and error (given fixed position, shape, and deblending parameters), and measurement quality flags.

**Discussion:** The large number of such forced sources makes it impractical to measure more attributes than are necessary to construct a light curve for variability studies.

*Derived from Requirements:* 

OSS-REQ-0130: Catalogs (Level 1)

# 1.3.12 Matching DIASources to Objects

**ID:** DMS-REQ-0324

**Specification:** A L1 DIASource to L2 Object positional cross-match table or database view shall be made available.

**Discussion:** Care should be taken to note that this is purely a cross-match based on separation on the sky and does not imply the DIASource and Object are physically the same.

#### 1.3.13 Alert Content

**ID:** DMS-REQ-0274

**Specification:** The DMS shall create an Alert for each detected DIASource, to be broadcast using community protocols, with content that includes: a unique Alert ID, the Level-1 database ID, the DIASource record that triggered the alert, the DIAObject (or SSObject) record, all previous DIASource records corresponding to the object (if any), and cut-outs of images (from both the template image and the difference image) of sufficient areal coverage to identify the DIASource and its immediate surroundings. These cutouts should include WCS, PSF, variance and mask information.

**Discussion:** The aim for the Alert content is to include sufficient information to be relatively self-contained, and to minimize the demand for follow-up queries of the Level-1 database. This approach will likely increase the speed and efficiency of down-stream object classifiers.



# Derived from Requirements:

OSS-REQ-0128: Alerts

# 1.3.14 Level 1 Data Quality Report Definition

**ID:** DMS-REQ-0097

**Specification:** The DMS shall produce a Level 1 Data Quality Report that contains indicators of data quality that result from running the DMS pipelines, including at least: Photometric zero point vs. time for each utilized filter; Sky brightness vs. time for each utilized filter; seeing vs. time for each utilized filter; PSF parameters vs. time for each utilized filter; detection efficiency for point sources vs. mag for each utilized filter.

**Discussion:** The seeing report is intended as a broad-brush measure of image quality. The PSF parameters provide more detail, as they include asymmetries and field location dependence.

*Derived from Requirements:* 

OSS-REQ-0131: Nightly Summary Products


DMS-REQ-0096: Generate Data Quality Report Within Specified Time

#### 1.3.15 Level 1 Performance Report Definition

**ID:** DMS-REQ-0099

**Specification:** The DMS shall produce a Level 1 Performance Report that provides indicators of how the DMS has performed in processing the night's observations, including at least: number of observations successfully processed through each pipeline; number of observations for each pipeline that had recoverable failures (with a record of the failure type and recovery mechanism); number of observations for each pipeline that had unrecoverable failures; number of observations archived at each DMS Facility; number of observations satisfying the science criteria for each active science program.

Derived from Requirements:



OSS-REQ-0131: Nightly Summary Products

DMS-REQ-0098: Generate DMS Performance Report Within Specified Time

# 1.3.16 Level 1 Calibration Report Definition

**ID: DMS-REQ-0101** 

**Specification:** The DMS shall produce a Level 1 Calibration Report that provides a summary of significant differences in Calibration Images that may indicate evolving problems with the telescope or camera, including a nightly broad-band flat in each filter.

Derived from Requirements:

OSS-REQ-0131: Nightly Summary Products

DMS-REQ-0100: Generate Calibration Report Within Specified Time

# 1.3.17 Regenerating L1 Data Products During Data Release Processing

**ID:** DMS-REQ-0325

**Specification:** During Data Release Processing, all the Level 1 data products shall be regenerated using the current best algorithms.

**Discussion:** Variability characterization will use the full light curve history.

Derived from Requirements:

OSS-REQ-0135: Uniformly calibrated and processed versions of Level 1 Data Products

#### 1.4 Level 2 Data Products


# 1.4.1 Persisting Data Products

**ID:** DMS-REQ-0334

**Specification:** All per-band deep coadds and best seeing coadds shall be kept indefinitely

Latest Revision 2017-06-30

LSE-61



and made available to users.

**Discussion:** This requirement is intended to list all the data products that must be archived rather than regenerated on demand. DMS-REQ-0069 indicates in discussion that Processed Visit Images are not archived. DMS-REQ-0010 indicates in the discussion that Difference Exposures are not archived.

*Derived from Requirements:* 

OSS-REQ-0136: Co-added Exposures

#### 1.4.2 Source Catalog

**ID: DMS-REQ-0267** 

**Specification:** The DMS shall create a Catalog containing all Sources detected in single (standard) visits and on Co-Adds, and will contain an identifier of the Exposure on which the Source was detected, as well as measurements of Source Attributes. The measured attributes (and associated errors) include location on the focal plane; a static point-source model fit to world coordinates and flux; a centroid and adaptive moments; and surface brightnesses through elliptical multiple apertures that are concentric, PSF-homogenized, and logarithmically spaced in intensity.

*Derived from Requirements:* 


OSS-REQ-0137: Catalogs (Level 2)

# 1.4.3 Object Catalog

**ID: DMS-REQ-0275** 

**Specification:** The DMS shall create an Object Catalog, based on sources deblended based on knowledge of CoaddSource, DIASource, DIAObject, and SSObject Catalogs, after multi-epoch spatial association and characterization.

Derived from Requirements:



OSS-REQ-0137: Catalogs (Level 2)

#### 1.4.3.1 Provide Photometric Redshifts of Galaxies

ID: DMS-REQ-0046

**Specification:** The DMS shall compute a photometric redshift for all detected Objects.

*Derived from Requirements:* 

DMS-REQ-0040: Enable BAO Analysis

# 1.4.3.2 Object Characterization

**ID: DMS-REQ-0276** 

**Specification:** Each entry in the Object Catalog shall include the following characterization measures: a point-source model fit, a bulge-disk model fit, standard colors, a centroid, adaptive moments, Petrosian and Kron fluxes, surface brightness at multiple apertures, proper motion and parallax, and a variability characterization.

**Discussion:** These measurements are intended to enable LSST "static sky" science.

Derived from Requirements:


OSS-REQ-0137: Catalogs (Level 2)

# 1.4.4 Associate Sources to Objects

**ID:** DMS-REQ-0034

**Specification:** The DMS shall associate Sources measured at different times and in different passbands with entries in the Object catalog.

**Discussion:** The task of association is to relate Sources from different times, filters, and sky



positions, to the corresponding Objects. Having made these associations, further measurements can be made on the full object data to generate astronomically useful quantities.

*Derived from Requirements:* 

OSS-REQ-0339: Level 2 Source-Object Association Quality

DMS-REQ-0081: Produce Object Catalog

#### 1.4.5 Deep Detection Coadds

**ID:** DMS-REQ-0279

**Specification:** The DMS shall periodically create Co-added Images in each of the *u,g,r,i,z,y* passbands by combining all archived exposures taken of the same region of sky and in the same passband that meet specified quality conditions.

**Discussion:** Quality attributes may include thresholds on seeing, sky brightness, wavefront quality, PSF shape and spatial variability, or date of exposure.

Derived from Requirements:


OSS-REQ-0136: Co-added Exposures

# 1.4.6 Template Coadds

**ID:** DMS-REQ-0280

**Specification:** The DMS shall periodically create Template Images in each of the *u,g,r,i,z,y* passbands that are constructed identically to Deep Detection Coadds, but where the contributing Calibrated Exposures are limited to a range of observing epochs **templateMax-Timespan**, the images are partitioned by airmass into multiple bins, and where the quality criteria may be different.

**Discussion:** Image Templates are used by the Image Difference pipeline in the course of identifying transient or variable sources. The range of epochs must be limited to avoid confusing slowly moving sources (such as high proper motion stars) with genuine transients. It is an-



ticipated that separate templates will be created in each passband for 3 separate ranges of airmass.

Description	Value	Unit	Name
Maximum range in observed epoch over which in-	1	year	templateMaxTimespan
put Exposures may contribute to a template im-			
age.			

Derived from Requirements:

OSS-REQ-0136: Co-added Exposures

#### 1.4.7 Multi-band Coadds

**ID:** DMS-REQ-0281

**Specification:** The DMS shall periodically create Multi-band Coadd images which are constructed similarly to Deep Detection Coadds, but where all passbands are combined.

**Discussion:** The multi-color Coadds are intended for very deep detection.

*Derived from Requirements:* 

OSS-REQ-0136: Co-added Exposures

# 1.4.8 Best Seeing Coadds

**ID:** DMS-REQ-0330

**Specification:** Best seeing coadds shall be made for each band (including multi-color).

**Discussion:** DMS-REQ-0279 states that seeing-based co-adds should be possible. This requirement states that they shall be made.

*Derived from Requirements:* 

OSS-REQ-0136: Co-added Exposures

#### 1.4.9 PSF-Matched Coadds

ID: DMS-REQ-0335

**Specification:** One (ugrizy plus multi-band) set of PSF-matched coadds shall be made but shall not be archived.

**Discussion:** These are used to measure colors and shapes of objects at "standard" seeing. Sufficient provenance information will be made available to allow these coadds to be recreated by Level 3 users.

# 1.4.10 Detecting faint variable objects

**ID:** DMS-REQ-0337

**Specification:** The DMS shall be able to detect faint objects showing long-term variability, or nearby object with high proper motions.

**Discussion:** For example, this could be implemented using short-period (yearly) coadds.

*Derived from Requirements:* 

OSS-REQ-0136: Co-added Exposures

#### 1.4.11 Targeted Coadds


**ID:** DMS-REQ-0338

**Specification:** It shall be possible to retain small sections of all generated coadds.

**Discussion:** This supports quality assessment and targeted science.

*Derived from Requirements:* 

OSS-REQ-0136: Co-added Exposures LSR-REQ-0040: Data Quality Monitoring



#### 1.4.12 Coadd Image Method Constraints

**ID: DMS-REQ-0278** 

**Specification:** Coadd Images shall be created by combining spatially overlapping Processed Visit Images (on which bad pixels and transient sources have been masked), where the contributing Processed Visit Images have been re-projected to a common reference geometry, and matched to a common background level which best approximates the astrophysical background.

**Discussion:** It is expected that coadded images will be produced for all observed regions of the sky, not just the main survey area.

*Derived from Requirements:* 

OSS-REQ-0136: Co-added Exposures

#### 1.4.13 Provide PSF for Coadded Images

**ID:** DMS-REQ-0047

**Specification:** The DMS shall determine a characterization of the PSF for any specified location in coadded images.


**Discussion:** The PSF model will be primarily used to perform initial object characterization and bootstrapping of multi-epoch object characterization (e.g., Multifit).

*Derived from Requirements:* 

DMS-REQ-0041: Measure Intrinsic Ellipticities of Small Galaxies

OSS-REQ-0153: World Coordinate System Accuracy

OSS-REQ-0316: Wavefront Sensor Data OSS-REQ-0136: Co-added Exposures



# 1.4.14 Coadded Image Provenance

**ID:** DMS-REQ-0106

**Specification:** For each Coadded Image, DMS shall store: the list of input images and the pipeline parameters, including software versions, used to derive it, and a sufficient set of metadata attributes for users to re-create them in whole or in part.

**Discussion:** Not all coadded image types will be made available to end-users or retained for the life of the survey; however, sufficient metadata will be preserved so that they may be recreated by end-users.

Derived from Requirements:

OSS-REQ-0122: Provenance

DMS-REQ-0104: Produce Co-Added Exposures

#### 1.4.15 Coadd Source Catalog

**ID:** DMS-REQ-0277


**Specification:** The DMS shall, in the course of creating the master Source Catalog, create a catalog from the coadds of all sources detected in each passband with a SNR > **coaddDetect-Thresh**.

**Discussion:** CoaddSources are in general composites of overlapping astrophysical objects. This catalog is an intermediate product in DR production, and will not be permanently archived nor released to end-users.

Description	Value	Unit	Name
S/N threshold for detecting sources in Co-Add im-	5	float	coaddDetectThresh
ages for building the Source Catalog.			

Derived from Requirements:

DMS-REQ-0267: Source Catalog OSS-REQ-0137: Catalogs (Level 2)



#### 1.4.15.1 Detecting extended low surface brightness objects

**ID:** DMS-REQ-0349

**Specification:** It shall be possible to detect extended low surface brightness objects in coadds.

**Discussion:** For example, this could be done by using the binned detection algorithm from SDSS.

# 1.4.16 Forced-Source Catalog

**ID: DMS-REQ-0268** 

**Specification:** The DMS shall create a Forced-Source Catalog, consisting of measured fluxes for all entries in the Object Catalog on all Processed Visit Images and Difference Images. Measurements for each forced-source shall include the object and visit IDs, the modelled flux and error (given fixed position, shape, and deblending parameters), and measurement quality flags.

**Discussion:** The large number of Forced Sources makes it impractical to measure more attributes than are necessary to construct a light curve for variability studies.

Derived from Requirements:


OSS-REQ-0137: Catalogs (Level 2)

# 1.4.17 Tracking Characterization Changes Between Data Releases

**ID:** DMS-REQ-0339

**Specification:** Small, overlapping, samples of data from older releases shall be kept loaded in the database.

**Discussion:** This enables a comparison of how current data releases relate to previous data releases and to improve data quality monitoring.



Derived from Requirements:

LSR-REQ-0040: Data Quality Monitoring

## 1.4.18 Produce Images for EPO

**ID:** DMS-REQ-0103

**Specification:** The DMS shall produce images for EPO purposes, according to the requirements in the DM-EPO ICD.

**Discussion:** This is expected to include polychromatic (e.g., RGB JPEG) images for casual users. The DM-EPO ICD is LSE-131.

*Derived from Requirements:* 

OSS-REQ-0136: Co-added Exposures

## 1.4.19 All-Sky Visualization of Data Releases

**ID:** DMS-REQ-0329


**Specification:** Data Release Processing shall generate co-adds suitable for use in all-sky visualization tools, allowing panning and zooming of the entire data release.

**Discussion:** For example, this could mean HEALPix tiles suitable for use in a HiPS server. The exact technology choice has to be confirmed before understanding which format is required.

*Derived from Requirements:* 

OSS-REQ-0136: Co-added Exposures

# 1.5 Calibration Data Products



#### 1.5.1 Calibration Data Products

**ID:** DMS-REQ-0130

**Specification:** The DMS shall produce and archive Calibration Data Products that capture the signature of the telescope, camera and detector, including at least: Crosstalk correction matrix, Bias and Dark correction frames, a set of monochromatic dome flats spanning the wavelength range, a synthetic broad-band flat per filter, and an illumination correction frame per filter.

#### Derived from Requirements:

DMS-REQ-0076: Keep Science Data Archive

OSS-REQ-0129: Exposures (Level 1)

OSS-REQ-0194: Calibration Exposures Per Day

OSS-REQ-0271: Supported Image Types

## 1.5.2 Calibration Image Provenance


**ID:** DMS-REQ-0132

**Specification:** For each Calibration Production data product, DMS shall record: the list of input exposures and the range of dates over which they were obtained; the processing parameters; the calibration products used to derive it; and a set of metadata attributes including at least: the date of creation; the calibration image type (e.g. dome flat, superflat, bias, etc); the provenance of the processing software; and the instrument configuration including the filter in use, if applicable.

## Derived from Requirements:

DMS-REQ-0130: Calibration Data Products

OSS-REQ-0122: Provenance OSS-REQ-0123: Reproducibility



## 1.5.3 Bad Pixel Map

**ID:** DMS-REQ-0059

**Specification:** The DMS shall produce on an as-needed basis a map of detector pixels that are affected by one or more pathologies, such as non-responsive pixels, charge traps, and hot pixels. The particular pathologies shall be bit-encoded in, at least, 32-bit pixel values, so that additional pathologies may also be recorded in down-stream processing software.

**Discussion:** The fraction of bad pixels is expected to be small. Therefore the Reference Map, while logically equivalent to an image, may be stored in a more compressible form.

Derived from Requirements:

DMS-REQ-0058: Correct for Instrument Sensitivity Variation

OSS-REQ-0129: Exposures (Level 1)

OSS-REQ-0271: Supported Image Types

# 1.5.4 Bias Residual Image

**ID:** DMS-REQ-0060

**Specification:** The DMS shall construct on an as-needed basis an image that corrects for any temporally stable bias structure that remains after overscan correction. The Bias Residual shall be constructed from multiple, zero-second exposures where the overscan correction has been applied.

Derived from Requirements:

DMS-REQ-0055: Correct for Camera Bias Structure

OSS-REQ-0271: Supported Image Types

OSS-REQ-0046: Calibration

#### 1.5.5 Crosstalk Correction Matrix



**Specification:** The DMS shall, on an as-needed basis, determine from appropriate calibration data what fraction of the signal detected in any given amplifier on each sensor in the focal plane appears in any other amplifier, and shall record that fraction in a correction matrix. The applicability of the correction matrix shall be verified in production processing on science data.

**Discussion:** The frequency with which the Cross-talk Correction Matrix must be computed will be determined during Commissioning and monitored during operations.

*Derived from Requirements:* 

DMS-REQ-0056: Correct for Camera Crosstalk

OSS-REQ-0349: Data Release Production Crosstalk Correction

#### 1.5.6 Dark Current Correction Frame

**ID:** DMS-REQ-0282

**Specification:** The DMS shall produce on an as-needed basis a dark current correction image, which is constructed from multiple, closed-shutter exposures of appropriate duration. The effectiveness of the Dark Correction shall be verified in production processing on science data.

**Discussion:** The need for a dark current correction will have to be quantified during Commissioning. Collecting closed-dome dark exposures may be deemed necessary to monitor the health of the detectors, even if not used in calibration processing.

*Derived from Requirements:* 


OSS-REQ-0271: Supported Image Types

OSS-REQ-0046: Calibration

#### 1.5.7 Monochromatic Flatfield Data Cube

**ID:** DMS-REQ-0063

Specification: The DMS shall produce on an as-needed basis an image that corrects for the



color-dependent, pixel-to-pixel non-uniformity in the detector response. The images in the cube shall be constructed from exposures at multiple wavelengths of a uniformly illuminated source. The effectiveness of the flat-field shall be verified in production processing on science data.

**Discussion:** Monochromatic flat-fields are expected to be produced no more frequently than monthly, owing to the time required to obtain the exposures.

## Derived from Requirements:

DMS-REQ-0058: Correct for Instrument Sensitivity Variation

DMS-REQ-0057: Correct for Detector Fringing

OSS-REQ-0271: Supported Image Types

OSS-REQ-0046: Calibration

#### 1.5.8 Illumination Correction Frame

ID: DMS-REQ-0062

**Specification:** The DMS shall produce on an as-needed basis an image that corrects for the non-uniform illumination of the flat-field calibration apparatus on the focal plane. The effectiveness of the Illumination Correction shall be verified in production processing on science data.

**Discussion:** The Illumination correction is anticipated to be quite stable. Updates to the correction should be no more frequent than monthly.


## Derived from Requirements:

DMS-REQ-0058: Correct for Instrument Sensitivity Variation

OSS-REQ-0271: Supported Image Types

OSS-REQ-0046: Calibration

## 1.5.9 Fringe Correction Frame



**Specification:** The DMS shall produce on an as-needed basis an image that corrects for detector fringing. The effectiveness of the Fringe Correction shall be verified in production processing on science data.

**Discussion:** Fringing is likely to affect only the reddest filters, where the CCD substrate becomes semi-transparent to incident light.

*Derived from Requirements:* 

OSS-REQ-0271: Supported Image Types

OSS-REQ-0046: Calibration

## 1.6 Special Programs

# 1.6.1 Processing of Data From Special Programs

**ID:** DMS-REQ-0320

**Specification:** It shall be possible for special programs to trigger their own data processing recipes.

**Discussion:** This affects both L1 and L2 data products. For some special programs there may be minimalist L1 processing, for other special programs the L1 processing may be the standard alert generation processing. The scope of special programs processing is currently undefined.


Derived from Requirements:

LSR-REQ-0075: Survey Time Allocation

## 1.6.2 Level 1 Processing of Special Programs Data

**ID: DMS-REQ-0321** 

**Specification:** All Level 1 processing from special programs shall be completed before data arrives from the following night's observations.



## 1.6.3 Constraints on Level 1 Special Program Products Generation

**ID:** DMS-REQ-0344

**Specification:** The publishing of Level 1 data products from Special Programs shall be subject to the same performance requirements of the standard Level 1 system. In particular **L1PublicT** and **OTT1**.

Description	Value	Unit	Name
Maximum time from the acquisition of science	24	hour	L1PublicT
data to the public release of associated Level 1			
Data Products (except alerts)			
The latency of reporting optical transients follow-	1	minute	OTT1
ing the completion of readout of the last image of			
a visit			

## 1.6.4 Special Programs Database

**ID:** DMS-REQ-0322

**Specification:** Data products for special programs shall be stored in databases that are distinct from those used to store standard Level 1 and Level 2 data products. It shall be possible for these databases to be federated with the Level 1 and Level 2 databases to allow crossqueries and joins.


# 2 Productions

## 2.1 Query Repeatability

**ID:** DMS-REQ-0291

**Specification:** The DMS shall ensure that any query executed at a particular point in time against any DMS delivered database shall be repeatable at a later date, and produce results that are either identical or include additional results (owing to updates from Level-1 processing).

**Discussion:** It would be desirable to have the ability to "save" a query such that the date or



data release would be included explicitly. Additionally, the ability to associate this query with a DOI would allow queries to be shared and included in scientific papers without requiring a large copy and paste.

Derived from Requirements:

OSS-REQ-0181: Data Products Query and Download Infrastructure

# 2.2 Uniqueness of IDs Across Data Releases

**ID:** DMS-REQ-0292

**Specification:** To reduce the likelihood for confusion, all IDs shall be unique across databases and database versions, other than those corresponding to uniquely identifiable entities (i.e., IDs of exposures).

**Discusion:** For example, DR4 and DR5 (or any other) release will share no identical Object, Source, DIAObject or DIASource IDs.

*Derived from Requirements:* 

OSS-REQ-0137: Catalogs (Level 2) OSS-REQ-0130: Catalogs (Level 1)


## 2.3 Selection of Datasets

**ID:** DMS-REQ-0293

**Specification:** A Dataset may consist of one or more pixel images, a set of records in a file or database, or any other grouping of data that are processed or produced as a logical unit. The DMS shall be able to identify and retrieve complete, consistent datasets for processing.

**Discussion:** Logical groupings might be pairs of Exposures in a Visit, along with supporting metadata and provenance information, or might be groupings defined in the context of Level-3 processing.

Derived from Requirements:



OSS-REQ-0118: Consistency and Completeness

OSS-REQ-0176: Data Access

## 2.4 Processing of Datasets

**ID:** DMS-REQ-0294

**Specification:** The DMS shall process all requested datasets until either a successful result is recorded or a permanent failure is recognized. If any dataset is processed, in part or in whole, more than once, only one of the wholly processed results will be recorded for further processing.

**Discussion:** The criteria may be specified by DMS processing software, or by a scientist enduser for Level-3 production.

*Derived from Requirements:* 

OSS-REQ-0117: Automated Production

OSS-REQ-0118: Consistency and Completeness

OSS-REQ-0119: Completeness OSS-REQ-0120: Consistency

# 2.5 Transparent Data Access


**ID:** DMS-REQ-0295

**Specification:** The DMS shall provide an interface that allows retrieval by productions or science users of datasets from any Facility where they may reside without requiring reconfiguration.

Derived from Requirements:

OSS-REQ-0176: Data Access

#### 2.6 Alert Production



## 2.6.1 Level-1 Production Completeness

**ID:** DMS-REQ-0284

**Specification:** The DMS shall ensure that all images taken by the camera and marked for Level-1 processing are eventually retrieved, archived, and processed even in the event of connectivity failure between downstream Facilities.

Derived from Requirements:

OSS-REQ-0052: Summit Data Buffer

#### 2.6.2 Calibration Images Available Within Specified Time

**ID:** DMS-REQ-0131

**Specification:** Calibration products from a group of up to **nCalExpProc** related exposures that should be processed together, shall be available from the DMS image archive within **cal-ProcTime** of the end of the acquisition of images/data for that group.


**Discussion:** The motivation here is that calibration images will be needed at least 1 hour prior to the start of observing and this requirement allows the calibration observations to be planned accordingly.

Description	Value	Unit	Name
Time allowed to process <b>nCalExpProc</b> calibration exposures and have them available within the	1200	second	calProcTime
DMS.			
Maximum number of calibration exposures that can be processed together within time <b>calProc- Time</b> .	25	integer	nCalExpProc

Derived from Requirements:

DMS-REQ-0130: Calibration Data Products

OSS-REQ-0021: Base Site



OSS-REQ-0046: Calibration

OSS-REQ-0194: Calibration Exposures Per Day

#### 2.6.3 Transient Alert Distribution

**ID:** DMS-REQ-0002

**Specification:** Identified transient events shall be made available to end-users in the form of alerts, which shall be published to community alert distribution networks using community-standard protocols, to be determined during the LSST construction phase as community standards evolve.

Derived from Requirements:

OSS-REQ-0127: Level 1 Data Product Availability

OSS-REQ-0184: Transient Alert Publication

## 2.6.4 Alert Filtering Service

**ID:** DMS-REQ-0342

**Specification:** A basic, limited capacity, alert filtering service shall be provided that can be given user defined filters to reduce the alert stream to manageable levels.


Derived from Requirements:

LSR-REQ-0025: Transient Filtering

## 2.6.4.1 Pre-defined alert filters

**ID:** DMS-REQ-0348

**Specification:** Users of the LSST Alert Filtering Service shall be able to use a predefined set of simple filters.



Discussion: See LSR-REQ-0026

Derived from Requirements:

LSR-REQ-0026: Predefined Transient Filters

# 2.6.4.2 Performance Requirements for LSST Alert Filtering Service

**ID:** DMS-REQ-0343

**Specification:** The LSST alert filtering service shall support **numBrokerUsers** simultaneous users with each user allocated a bandwidth capable of receiving the equivalent of **numBrokerAlerts** alerts per visit.

**Discussion:** The constraint on number of alerts is specified for the full VOEvent alert content, but could also be satisfied by all alerts being received with minimal alert content.

Description	Value	Unit	Name
Number of full-sized alerts that can be received	20	integer	numBrokerAlerts
per visit per user.			
Supported number of simultaneous users con-	100	integer	numBrokerUsers
nected to the LSST alert filtering system.			

Derived from Requirements:


OSS-REQ-0184: Transient Alert Publication

#### 2.6.5 Level 1 Source Association

**ID: DMS-REQ-0285** 

**Specification:** The DMS shall associate clusters of DIASources detected on multiple visits taken at different times with either a DIAObject or an SSObject.

**Discussion:** The association will represent the underlying astrophysical phenomenon.



## Derived from Requirements:

OSS-REQ-0159: Level 1 Moving Object Quality

OSS-REQ-0160: Level 1 Difference Source - Difference Object Association Quality

OSS-REQ-0130: Catalogs (Level 1)

## 2.6.6 SSObject Precovery

**ID:** DMS-REQ-0286

Specification: Upon identifying a new SSObject, the DMS shall associate additional DIAObjects that are consistent with the orbital parameters (precovery), and update DIAObject entries so associated.

Derived from Requirements:

OSS-REQ-0159: Level 1 Moving Object Quality

#### 2.6.7 DIASource Precovery

**ID: DMS-REQ-0287** 

Specification: For all DIASources not associated with either DIAObjects or SSObjects, the DMS shall perform forced photometry at the location of the new source (precovery) on all Difference Exposures obtained in the prior **precoveryWindow**, and make the results publicly available within L1PublicT.

**Discussion:** The **precoveryWindow** is intended to satisfy the most common scientific use cases (e.g., Supernovae), without placing an undue burden on the processing infrastructure. For reasons of practicality and efficiency, **precoveryWindow** <= **|1CacheLifetime**.

Description	Value	Unit	Name
Maximum look-back time for precovery measur-	30	day	precoveryWindow
ments on prior Exposures.			

Continued on next page



Description	Value	Unit	Name
Maximum time from the acquisition of science	24	hour	L1PublicT
data to the public release of associated Level 1			
Data Products (except alerts)			
Lifetime in the cache of un-archived Level-1 data	30	day	l1CacheLifetime
products.			

Derived from Requirements:

OSS-REQ-0130: Catalogs (Level 1)

## 2.6.8 Use of External Orbit Catalogs

**ID:** DMS-REQ-0288

**Specification:** It shall be possible for DMS to make use of approved external catalogs and observations to improve the identification of SSObjects, and therefore increase the purity of the transient Alert stream in nightly processing.

*Derived from Requirements:* 

OSS-REQ-0159: Level 1 Moving Object Quality

## 2.6.9 Solar System Objects Available Within Specified Time

**ID:** DMS-REQ-0089

**Specification:** Detected moving objects and associated metadata shall be available for public access in the DMS science data archive within time **L1PublicT** of their generation by the DMS.

*Derived from Requirements:* 

DMS-REQ-0004: Nightly Data Accessible Within 24 hrs

DMS-REQ-0086: Produce Orbit Catalog

OSS-REQ-0127: Level 1 Data Product Availability



# 2.6.10 Generate Data Quality Report Within Specified Time

**ID:** DMS-REQ-0096

Specification: The DMS shall generate a nightly Data Quality Report within time dqReport-**ComplTime** in both human-readable and machine-readable forms.

**Discussion:** The Report must be timely in order to evaluate whether changes to hardware, software, or procedures are needed for the following night's observing.

Description	Value	Unit	Name
Latency for producing Level 1 Data Quality Report.	4	hour	dqReportComplTime

Derived from Requirements:

OSS-REQ-0131: Nightly Summary Products

## 2.6.11 Generate DMS Performance Report Within Specified Time

**ID:** DMS-REQ-0098

**Specification:** The DMS shall generate a nightly DMS Performance Report within time per**fReportComplTime** in both human-readable and machine-readable forms.

**Discussion:** The Report must be timely in order to evaluate whether changes to hardware, software, or procedures are needed for the following night's observing.

Description	Value	Unit	Name
Latency for producing Level 1 DMS Performance	4	hour	perfReportComplTime
Report.			

*Derived from Requirements:* 

OSS-REQ-0131: Nightly Summary Products



# 2.6.12 Generate Calibration Report Within Specified Time

**ID:** DMS-REQ-0100

**Specification:** The DMS shall generate a nightly Calibration Report within time **calibReport** 

**ComplTime** in both human-readable and machine-readable forms.

**Discussion:** The Report must be timely in order to evaluate whether changes to hardware, software, or procedures are needed for the following night's observing.

Description	Value	Unit	Name
Latency for producing Level 1 Calibration Report.	4	hour	calibReportComplTime

Derived from Requirements:

OSS-REQ-0131: Nightly Summary Products

#### 2.7 Calibration Production

#### 2.7.1 Calibration Production Processing

**ID:** DMS-REQ-0289

**Specification:** The DMS shall be capable of producing calibration data products on an asneeded basis, consistent with monitoring the health and performance of the instrument, the availability of raw calibration exposures, the temporal stability of the calibrations, and of the SRD requirements for calibration accuracy.

Derived from Requirements:

OSS-REQ-0170: Calibration Data OSS-REQ-0004: The Archive Facility

#### 2.8 Data Release Production



# 2.8.1 Associating Objects across data releases

**ID:** DMS-REQ-0350

**Specification:** It shall be possible to associate an Object in one data release to the most likely match in the Object table from another data release. This shall be possible without the previous data releases being online.

**Discussion:** This could be done with a database table mapping every Object in one data release to the matched Object in every other data release.

#### 2.9 Level 3 Production

#### 2.9.1 Access Controls of Level 3 Data Products

**ID: DMS-REQ-0340** 

**Specification:** All Level 3 data products shall be configured to have the ability to have access restricted to the owner, a list of people, a named group, or be completely public.

**Discussion:** These features are supported by VOSpace.

Derived from Requirements:

OSS-REQ-0142: Access

OSS-REQ-0176: Data Access


OSS-REQ-0187: Information Security

#### 2.9.2 Level 3 Data Import

**ID:** DMS-REQ-0290

**Specification:** The DMS shall be able to ingest tables from common file formats (e.g. FITS tables, CSV files with supporting metadata) to facilitate the loading of external catalogs and the production of Level-3 data products.

Derived from Requirements:



OSS-REQ-0140: Production

#### 2.9.3 DAC resource allocation for Level 3 processing

**ID: DMS-REQ-0119** 

**Specification:** The DMS shall provide a resource allocation mechanism for the DACs that allows the prioritization and allocation of resources to a variety of Level 3 processing activities.

**Discussion:** It is assumed that the DAC Level 3 processing resources will likely be oversubscribed, making this necessary.

Derived from Requirements:

OSS-REQ-0143: Resource Allocation

#### 2.9.4 Level 3 Data Product Self Consistency

**ID:** DMS-REQ-0120

**Specification:** The DMS shall provide a means for ensuring that users' Level 3 processing tasks can be carried out on self-consistent inputs - i.e., catalogs, images, metadata, calibrations, camera configuration data, etc., that match each other and all arise from consistent Level 1 and Level 2 processings.

Derived from Requirements:


OSS-REQ-0120: Consistency

OSS-REQ-0118: Consistency and Completeness

# 2.9.5 Provenance for Level 3 processing at DACs

**ID:** DMS-REQ-0121

**Specification:** The DMS shall provide a means for recording provenance information for Level 3 processing that is performed at DACs, covering at least all the DMS-provided inputs to the



processing (e.g., catalog data used as inputs, dataset metadata, calibrations and camera data from the EFD).

**Discussion:** The DMS should also provide an optional means for Level 3 processing users at DACs to maintain basic provenance information on their own inputs to a processing task, such as code or additional calibration data.

**Rationale:** the DMS should facilitate Level 3 processing users in being able to carry out their work in a reproducible way.

*Derived from Requirements:* 

OSS-REQ-0122: Provenance

## 2.9.6 Software framework for Level 3 catalog processing

**ID: DMS-REQ-0125** 

**Specification:** The DMS shall provide a software framework that facilitates Level 3 processing of catalogs. This framework shall provide a means for applying user-provided processing to catalog data, including measuring and ensuring the completeness of the application - i.e., that the specified processing was applied to all of, and only, the entire contents of the desired catalog(s).

*Derived from Requirements:* 

DMS-REQ-0120: Level 3 Data Product Self Consistency


OSS-REQ-0121: Open Source, Open Configuration

OSS-REQ-0122: Provenance

#### 2.9.7 Software framework for Level 3 image processing

**ID: DMS-REQ-0128** 

**Specification:** The DMS shall provide a software framework that facilitates Level 3 processing of image data. This framework shall provide a means for applying user-provided processing



to image data, including measuring and ensuring the completeness of the application - i.e., that the specified processing was applied to all of, and only, the entire contents of the desired dataset.

*Derived from Requirements:* 

DMS-REQ-0120: Level 3 Data Product Self Consistency

OSS-REQ-0121: Open Source, Open Configuration

OSS-REQ-0122: Provenance

## 3 Software

# 3.1 Software Architecture to Enable Community Re-Use

ID: DMS-REQ-0308

**Specification:** The DMS software architecture shall be designed to enable high throughput on high-performance compute platforms, while also enabling the use of science-specific algorithms by science users on commodity desktop compute platforms.

**Discussion:** The high data volume and short processing timeline for LSST Productions anticipates the use of high-performance compute infrastructure, while the need to make the science algorithms immediately applicable to science teams for Level-3 processing drives the need for easy interoperability with desktop compute environments.

*Derived from Requirements:* 


OSS-REQ-0121: Open Source, Open Configuration

# 3.2 Applications Software

#### 3.2.1 Simulated Data

**ID:** DMS-REQ-0009

**Specification:** The DMS shall provide the ability to inject artificial or simulated data into data



products to assess the functional and temporal performance of the production processing software.

## Derived from Requirements:

DMS-REQ-0007: Pipeline Infrastructure

OSS-REQ-0351: Difference Source Spurious Probability Metric

OSS-REQ-0353: Difference Source Spuriousness Threshold - Transients

OSS-REQ-0354: Difference Source Spuriousness Threshold - MOPS

#### 3.2.2 Pre-cursor, and Real Data

**ID: DMS-REQ-0296** 

**Specification:** The DMS shall provide for the ability to process data from other electronic, pixel-oriented astronomical imaging cameras.

**Discussion:** A comparison of DMS products to that produced by similar systems for other cameras provides an essential validation of DMS algorithms and techniques.

# 3.2.3 Image Differencing

**ID:** DMS-REQ-0032

**Specification:** The DMS shall provide software to perform image differencing, generating Difference Exposures from the comparison of single exposures and/or coadded images.

#### *Derived from Requirements:*


OSS-REQ-0121: Open Source, Open Configuration

OSS-REQ-0129: Exposures (Level 1)

## 3.2.4 Provide Source Detection Software

**ID:** DMS-REQ-0033

**Specification:** The DMS shall provide software for the detection of sources in a calibrated



image, which may be a Difference Image or a Co-Add image.

*Derived from Requirements:* 

DMS-REQ-0080: Difference Sources Available within 24 hours

OSS-REQ-0121: Open Source, Open Configuration

OSS-REQ-0130: Catalogs (Level 1) OSS-REQ-0137: Catalogs (Level 2)

#### 3.2.5 Provide Calibrated Photometry

ID: DMS-REQ-0043

**Specification:** The DMS shall provide calibrated photometry in each observed passband for all measured entities (e.g., DIASources, Sources, Objects), measuring the AB magnitude of the equivalent flat-SED source, above the atmosphere. Fluxes, possibly in jansky, shall be calculated for all measured entities.

**Discussion:** Note that the SED is only assumed to be flat within the passband of the measurement.

Derived from Requirements:

OSS-REQ-0137: Catalogs (Level 2) OSS-REQ-0130: Catalogs (Level 1)

OSS-REQ-0275: Calibration Processing Performance Allocations

#### 3.2.6 Provide Astrometric Model

**ID:** DMS-REQ-0042

**Specification:** An astrometric model shall be provided for every Object and DIAObject which specifies at least the proper motion and parallax, and the estimated uncertainties on these quantities.

*Derived from Requirements:* 



OSS-REQ-0149: Level 1 Catalog Precision

OSS-REQ-0153: World Coordinate System Accuracy

OSS-REQ-0160: Level 1 Difference Source - Difference Object Association Quality

OSS-REQ-0162: Level 2 Catalog Accuracy

#### 3.2.7 Provide Beam Projector Coordinate Calculation Software

**ID: DMS-REQ-0351** 

**Specification:** The DMS shall provide software to represent the coordinate transformations relating the collimated beam projector position and telescope pupil position to the illumination position on the telescope optical elements and focal plane.

## 3.2.8 Enable a Range of Shape Measurement Approaches

**ID:** DMS-REQ-0052

**Specification:** The DMS shall provide for the use of a variety of shape models on multiple kinds of input data to measure sources: measurement on coadds; measurement on coadds using information (e.g., PSFs) extracted from the individual exposures; measurement based on all the information from the individual Exposures simultaneously.

**Discussion:** The most appropriate measurement model to apply depends upon the nature of the composite source.

*Derived from Requirements:* 

OSS-REQ-0137: Catalogs (Level 2)

#### 3.2.9 Provide User Interface Services

**ID:** DMS-REQ-0160

**Specification:** The DMS shall provide software for User Interface Services, including services to: browse LSST data products through astronomical views or visualizations; create and serve "best" images of selectable regions of the sky; resample and re-project images, and visualize

catalog content.

Derived from Requirements:

OSS-REQ-0057: Image Visualization

#### 3.3 Middleware Software

# 3.3.1 DMS Initialization Component

**ID: DMS-REQ-0297** 

**Specification:** The DMS shall contain a component that, at each Center, can initialize the DM Subsystem into a well-defined safe state when powered up.

**Discussion:** A safe state is one that does not permit the corruption or loss of previously archived data, nor of sending spurious information over any interface.

Derived from Requirements:

OSS-REQ-0041: Subsystem Activation OSS-REQ-0307: Subsystem Initialization

OSS-REQ-0121: Open Source, Open Configuration

OSS-REQ-0122: Provenance


#### 3.3.2 Provide Data Access Services

**ID:** DMS-REQ-0155

**Discussion:** (This is a composite requirement in the SysML model, which simply aggregates its children.)

Derived from Requirements:

OSS-REQ-0176: Data Access



# 3.3.2.1 Data Product Ingest

**ID:** DMS-REQ-0299

**Specification:** The DMS shall provide software to ingest data products into the Science Data

Archive.

Derived from Requirements:

OSS-REQ-0141: Storage

OSS-REQ-0004: The Archive Facility

#### 3.3.2.2 Data Product and Raw Data Access

**ID: DMS-REQ-0298** 

**Specification:** The DMS shall provide software for Data Access Services to list and retrieve image, file, and catalog data products (including raw telescope images and calibration data), their associated metadata, their provenance, or any combination thereof, independent of their actual storage location.

Derived from Requirements:

OSS-REQ-0176: Data Access


#### 3.3.2.3 Bulk Download Service

**ID:** DMS-REQ-0300

**Specification:** The DMS shall provide software to enable bulk download of data products and raw data, subject to network bandwidth.

**Discussion:** This includes bulk download of older data releases.

Derived from Requirements:



OSS-REQ-0178: Data Distribution

#### 3.3.3 Provide Image Access Services

**ID:** DMS-REQ-0065

Specification: The DMS shall provide a service for Image Access through community data access protocols, to support programmatic search and retrieval of images or image cut-outs. The service shall support one or more community standard formats, including the LSST pipeline input format.

**Discussion:** At least the FITS image format will be supported though an IVOA-standard service such as SIAP. Other image formats such as JPG may be more compatible with education/public outreach needs.

Derived from Requirements:

DMS-REQ-0066: Keep Exposure Archive

OSS-REQ-0180: Data Products Query and Download Availability OSS-REQ-0181: Data Products Query and Download Infrastructure

OSS-REQ-0176: Data Access

#### 3.3.4 Control of Level-1 Production


**ID:** DMS-REQ-0301

Specification: The DMS shall contain a component to control all Level-1 Data Product production.

**Discussion:** This specifically addresses the need to control the Alert Production across all DMS facilities.

Derived from Requirements:

OSS-REQ-0044: Standard Operating States



# 3.3.5 Provide Pipeline Execution Services

**ID:** DMS-REQ-0156

**Discussion:** (This is a composite requirement in the SysML model, which simply aggregates

its children.)

Derived from Requirements:

OSS-REQ-0037: Observatory Control System Definition

OSS-REQ-0117: Automated Production

#### 3.3.5.1 Production Orchestration

**ID:** DMS-REQ-0302

**Specification:** The DMS shall provide software to orchestrate execution of productions, including deploying pipelines on a computing platform.

*Derived from Requirements:* 

OSS-REQ-0004: The Archive Facility OSS-REQ-0038: Scope of Control

OSS-REQ-0117: Automated Production

#### 3.3.5.2 Production Monitoring

ID: DMS-REQ-0303

**Specification:** The DMS shall provide software to monitor execution of pipelines in real time.

*Derived from Requirements:* 

OSS-REQ-0004: The Archive Facility OSS-REQ-0038: Scope of Control OSS-REQ-0034: System Control



#### 3.3.5.3 Production Fault Tolerance

**ID:** DMS-REQ-0304

**Specification:** The DMS shall provide software to detect faults in pipeline execution and recover when possible.

*Derived from Requirements:* 

OSS-REQ-0117: Automated Production

## 3.3.6 Provide Pipeline Construction Services

**ID:** DMS-REQ-0158

**Discussion:** (This is a composite requirement in the SysML model, which simply aggregates its children.)

## 3.3.6.1 Task Configuration

**ID:** DMS-REQ-0306


**Specification:** The DMS shall provide software to define, override components of, and verify the suitability of the configuration for a task.

Derived from Requirements:

OSS-REQ-0121: Open Source, Open Configuration

OSS-REQ-0122: Provenance

# 3.3.6.2 Task Specification



**Specification:** The DMS shall provide software to define (and redefine without recompilation) a pipeline task containing a science algorithm, which may in turn consist of the execution of other subtasks.

#### Derived from Requirements:

OSS-REQ-0121: Open Source, Open Configuration

OSS-REQ-0122: Provenance

# 3.3.7 Unique Processing Coverage

**ID:** DMS-REQ-0307

**Specification:** The DMS shall enable applications to process every record in a table meeting user-specified criteria exactly once.

**Commentary:** The "exactly once" constraint can be confusing to some readers and would benefit from clarification in the discussion.

Derived from Requirements:

OSS-REQ-0120: Consistency

OSS-REQ-0118: Consistency and Completeness


# 4 Facilities

#### 4.1 Data Archive

# 4.1.1 Raw Data Archiving Reliability

**ID:** DMS-REQ-0309

**Specification:** The DMS system shall archive all data, including science, wavefront, and guider images and associated metadata, that are presented for archiving by up-stream systems, with a rate of permanent data loss or corruption not to exceed **dataLossMax**.



**Discussion:** Data "presented for archiving" means data that have been successfully transferred from upstream systems to DMS, and that are intended for permanent archiving. Data obtained for diagnostic and other limited-use engineering purposes are specifically excluded from this requirement.

Description	Value	Unit	Name
Maximum fraction of raw images that are permit-	1.0e-5	float	dataLossMax
ted to be permanently lost or corrupted, includ-			
ing the loss or corruption of essential associated			
metadata, once acquired by the DMS.			

Derived from Requirements:

OSS-REQ-0111: Science Image Archiving Reliability

## 4.1.2 Keep Historical Alert Archive

**ID:** DMS-REQ-0094

**Specification:** The DMS shall preserve and keep in an accessible state an alert archive with all issued alerts for a historical record and for false alert analysis.

*Derived from Requirements:* 


DMS-REQ-0092: Alert Attributes

OSS-REQ-0128: Alerts

#### 4.1.3 Un-Archived Data Product Cache

**ID:** DMS-REQ-0310

**Specification:** The DMS shall provide low-latency storage for un-archived data products of at least **I1CacheLifetime** to enable efficient precovery and other Level-1 production measurements.



Description	Value	Unit	Name
Lifetime in the cache of un-archived Level-1 data	30	day	l1CacheLifetime
products.			

Derived from Requirements:

OSS-REQ-0130: Catalogs (Level 1)

# 4.1.4 Regenerate Un-archived Data Products

**ID:** DMS-REQ-0311

**Specification:** The DMS shall be able to regenerate unarchived data products to within scientifically reasonable tolerances.

**Discussion:** Unarchived data products currently include Processed Visit Images for single visits, some Coadds, and Difference Images. Scientifically reasonable tolerances means well within the formal uncertainties of the data product, given the same production software, calibrations, and compute platform, all of which are expected to change (and improve) during the course of the survey.

*Derived from Requirements:* 

OSS-REQ-0129: Exposures (Level 1)

#### 4.1.5 Level 1 Data Product Access

**ID:** DMS-REQ-0312

**Specification:** The DMS shall maintain a "live" Level 1 Database for query by science users, updated as a result of Alert Production processing.

*Derived from Requirements:* 

OSS-REQ-0127: Level 1 Data Product Availability

OSS-REQ-0185: Transient Alert Query

# 4.1.6 Level 1 & 2 Catalog Access

**ID:** DMS-REQ-0313

**Specification:** The DMS shall maintain both the Level-2 catalog and the reprocessed Level-1 catalog from the most recent two Data Releases for query by science users.

**Discussion:** There is no requirement for older data releases to be queryable.

*Derived from Requirements:* 

OSS-REQ-0186: Access to Previous Data Releases

# 4.1.7 Provide Engineering & Facility Database Archive

**ID:** DMS-REQ-0102


**Specification:** Engineering and Facility data from the Observatory Control System and associated metadata shall be permanently archived by the DMS and available for public access within **L1PublicT** hours of their generation by the OCS.

Description	Value	Unit	Name
Maximum time from the acquisition of science	24	hour	L1PublicT
data to the public release of associated Level 1			
Data Products (except alerts)			

Derived from Requirements:

OSS-REQ-0132: Engineering and Facility Database Archive

## 4.1.8 Catalog Queries



**Specification:** The catalogs shall be queryable with a structured language, such as SQL.

**Discussion:** Queries are expected to be generated via Science User Interfaces, and software within and external to DMS, including VO clients. The queries may be translated to (and optimized for) the native query language of the DMS database server.

Derived from Requirements:

DMS-REQ-0076: Keep Science Data Archive

OSS-REQ-0176: Data Access

## 4.1.9 Logging of catalog queries

**ID: DMS-REQ-0345** 


**Specification:** Every query of LSST databases shall be logged. The logging shall contain at least the query itself, the user who submitted the query, the date and time the query was submitted, the execution time of the query, and the number of rows returned. The query history shall be available to the user that made the query but shall otherwise be private and only accessible by administrators.

**Discussion:** The logs can be used for auditing in case of a dispute regarding data release timing. They can also be used by the data access team to learn the usage patterns of the system (such as the times of day/month with high load, or the most popular queries) and provide statistics for focusing on future developments and improvements of LSST. Whilst queries are private by default, in conjunction with DMS-REQ-0291, it would be desirable for a query to be published and associated with a DOI.

Derived from Requirements:

OSS-REQ-0134: Level 2 Data Product Availability

#### 4.1.10 Providing a Precovery Service



**Specification:** A "precovery service" shall be available to end-users to request precovery for a provided sky location across all previous visits, making the results available within **precovery-ServiceElapsed** hours of the request and supporting at least **precoveryServicePeakUsers** submissions per hour.

**Discussion:** This is forced photometry on difference images from each visit. This will include a web interface and scriptable APIs.

Description	Value	Unit	Name
Maximum time between submitting a request and	24	hour	precoveryServiceElapsed
receiving the results.			
Minimum number of precovery service connec-	10	integer	precoveryService-
tions to be supported per hour.			PeakUsers

## **4.1.11 Catalog Export Formats**

**ID:** DMS-REQ-0078

**Specification:** The DMS catalog archive shall provide catalog data and associated metadata on request in community standard formats:

- Comma-separated ASCII text
- eXtensible Markup Language (XML) format, including VOTable (http://www.ivoa.net/twiki/bin/view/IVOA/IvoaVOTable), and
- FITS tables.

## Derived from Requirements:

DMS-REQ-0076: Keep Science Data Archive

OSS-REQ-0176: Data Access

## 4.1.12 Maintain Archive Publicly Accessible



**Specification:** All releases of the DMS catalog archive shall be maintained and preserved in a publicly accessible state for the entire operational life of the LSST observatory.

**Discussion:** The scientific intent is satisfied by keeping data products from the current DRP release and the one prior available with low-latency, in a form readily queryable by the public. Earlier releases may be available from deep-store with potentially high latency, for bulk download by users.

## Derived from Requirements:

DMS-REQ-0076: Keep Science Data Archive

OSS-REQ-0186: Access to Previous Data Releases

# 4.2 Computational Infrastructure

## 4.2.1 Data Management Unscheduled Downtime

ID: DMS-REQ-0318


**Specification:** The Data Management subsystem shall be designed to facilitate unplanned repair activities expected not to exceed **DMDowntime** days per year.

**Discussion:** This requirement does not apply to DM's alert publication and other data processing and user-interaction functionality, but only to failures in DM that directly prevent the collection of survey data. The reference case would be a failure of communication or archiving that lasted longer than the capacity of the Summit buffer – i.e., a 3-day outage would exceed the nominal buffer capacity by one day and therefore use up the proposed allocation.

This requirement does not invoke the need to verify by reliability analysis. Verification is by analysis that identifies likely hardware failures and identifies mitigations to minimize downtime caused by those failures.

Description	Value	Unit	Name
Unplanned downtime per year.	1	day	DMDowntime

## *Derived from Requirements:*



OSS-REQ-0373: Unscheduled Downtime Subsystem Allocations

#### 4.2.2 Optimization of Cost, Reliability and Availability in Order

**ID: DMS-REQ-0161** 

**Specification:** Within a fixed cost envelope for the Data Management subsystem, the allocation of processing and storage facilities will optimize reliability over availability to end users.

# 4.2.3 Compute Platform Heterogeneity

**ID:** DMS-REQ-0314

**Specification:** At any given LSST computational facility the DMS shall be capable of operations on a heterogeneous cluster of machines. The hardware, operating system, and other machine parameters shall be limited to a project-approved set.

**Discussion:** The necessity of replacing hardware throughout the course of the survey essentially guarantees heterogeneity within a cluster.

*Derived from Requirements:* 

OSS-REQ-0177: Data Access Environment

OSS-REQ-0124: Software Development Standards

#### 4.2.4 Pipeline Throughput

**ID:** DMS-REQ-0162

**Specification:** The infrastructure will be sized such that the net throughput of the data processing pipelines will permit a complete processing of a night's observing data prior to the start of the next observing night, assuming no system outages

*Derived from Requirements:* 

OSS-REQ-0127: Level 1 Data Product Availability

OSS-REQ-0020: Usable Observing Time

#### 4.2.5 Pipeline Availability

**ID:** DMS-REQ-0008

**Specification:** Except in cases of major disaster, the DMS shall have no unscheduled outages of the DMS pipelines extending over a period greater than **productionMaxDowntime**. A major disaster is defined as a natural disaster or act of war (e.g. flood, fire, hostile acts) that compromises or threatens to compromise the health and integrity of the DMS physical facility, computing equipment, or operational personnel.

**Discussion:** This applies to active productions only. It is allowed for the Alert Production to be down for longer periods during observatory scheduled maintenance, and for the Data Release Production to be down during development and validation periods between productions.

Description	Value	Unit	Name
Maximum allowable outage of active DM produc-	24	hour	productionMaxDowntime
tion.			

## 4.2.6 Re-processing Capacity


**ID: DMS-REQ-0163** 

**Specification:** The DMS shall provide Processing, Storage, and Network resources capable of executing the DMS Data Release Production over all pre-existing survey data in a time no greater than **drProcessingPeriod**, without impacting observatory operations.

Description	Value	Unit	Name
Duration of the Data Release Production, includ-	1	year	drProcessingPeriod
ing quality validation.			

Derived from Requirements:

OSS-REQ-0134: Level 2 Data Product Availability



# 4.2.7 Temporary Storage for Communications Links

**ID:** DMS-REQ-0164

**Specification:** The infrastructure will provide for temporary storage for a minimum of **temp-StorageRelMTTR** of the mean time to repair of any communications network link at the source end of that link.

Description	Value	Unit	Name
Temporary storage required relative to network	200	percent	tempStorageRelMTTR
Mean Time to Repair.			

*Derived from Requirements:* 

DMS-REQ-0162: Pipeline Throughput

#### 4.2.8 Infrastructure Sizing for "catching up"

**ID:** DMS-REQ-0165

**Specification:** The infrastructure will be sized such that after outages, "catch up" processing of the temporarily stored raw image data may occur at the rate of one night's observing data processed per day, without interrupting the current day's observatory operations.

*Derived from Requirements:* 

DMS-REQ-0162: Pipeline Throughput OSS-REQ-0050: Summit Power Grid Loss


OSS-REQ-0051: Summit-Base Connectivity Loss

OSS-REQ-0052: Summit Data Buffer

#### 4.2.9 Incorporate Fault-Tolerance

**ID:** DMS-REQ-0166

**Specification:** The infrastructure will incorporate as fault-tolerance features to prevent loss



of data in the event of hardware or software failure.

Derived from Requirements:

DMS-REQ-0161: Optimization of Cost, Reliability and Availability in Order

## 4.2.10 Incorporate Autonomics

**ID:** DMS-REQ-0167

**Specification:** The infrastructure will incorporate sufficient capability for self-diagnostics and recovery to provide for continuation of processing in the event of partial hardware or software failures.

**Discussion:** It is understood that the system performance may degrade with increasing numbers of failures.

Derived from Requirements:

DMS-REQ-0166: Incorporate Fault-Tolerance

# 4.3 Summit Facility


## 4.3.1 Summit Facility Data Communications

**ID:** DMS-REQ-0168

**Specification:** The DMS shall provide data communications infrastructure to accept science data and associated metadata read-outs, and the collection of ancillary and engineering data, for transfer to the base facility.

Derived from Requirements:

OSS-REQ-0002: The Summit Facility



# 4.3.2 Prefer Computing and Storage Down

**ID:** DMS-REQ-0170

**Specification:** The DMS computing and storage equipment will be preferentially located at a lower altitude Facility (Base or Archive Center) versus the Summit Facility due to lower support costs and fewer reliability issues. Therefore any processing that can be done in either location will be allocated to a lower altitude Facility.

Derived from Requirements:

DMS-REQ-0161: Optimization of Cost, Reliability and Availability in Order

#### 4.3.3 DMS Communication with OCS

**ID: DMS-REQ-0315** 

**Specification:** The DMS at the Base Site shall contain a component to accept control commands from and communicate with the OCS.

*Derived from Requirements:* 


OSS-REQ-0003: The Base Facility

#### 4.4 Summit to Base

#### 4.4.1 Summit to Base Network

**ID:** DMS-REQ-0171

**Specification:** The DMS shall provide communications infrastructure between the Summit Facility and the Base Facility sufficient to carry scientific data and associated metadata for each image in no more than time **summToBaseMaxTransferTime**.



Description	Value	Unit	Name
Maximum time interval to transfer a full Raw Ex-	6	second	summToBaseMaxTrans-
posure and all related metadata from the Summit			ferTime
Facility to the Base facility.			

## *Derived from Requirements:*

OSS-REQ-0003: The Base Facility

OSS-REQ-0127: Level 1 Data Product Availability

## 4.4.2 Summit to Base Network Availability

**ID: DMS-REQ-0172** 

**Specification:** The Summit to Base communications shall be highly available, with Mean Time Between Failures (MTBF) > **summToBaseNetMTBF**.

Description	Value	Unit	Name
Mean time between failures, measured over a 1-yr	90	day	summToBaseNetMTBF
period.			

# *Derived from Requirements:*

DMS-REQ-0161: Optimization of Cost, Reliability and Availability in Order


OSS-REQ-0373: Unscheduled Downtime Subsystem Allocations

## 4.4.3 Summit to Base Network Reliability

**ID:** DMS-REQ-0173

**Specification:** The Summit to Base communications shall be highly reliable, with Mean Time to Repair (MTTR) < **summToBaseNetMTTR**.

Description	Value	Unit	Name
Mean time to repair, measured over a 1-yr period.	24	hour	summToBaseNetMTTR



## Derived from Requirements:

DMS-REQ-0161: Optimization of Cost, Reliability and Availability in Order

OSS-REQ-0373: Unscheduled Downtime Subsystem Allocations

# 4.4.4 Summit to Base Network Secondary Link

ID: DMS-REQ-0174

**Specification:** The Summit to Base communications shall provide at least one secondary link or transport mechanism for minimal operations support in the event of extended outage. This link may include redundant fiber optics, microwaves, or transportable media. It shall be capable of transferring one night's worth of raw data in **summToBaseNet2TransMax** or less.

Description	Value	Unit	Name
Maximum time to transfer one night of data via	72	hour	summTo-
the network secondary link.			BaseNet2TransMax

## *Derived from Requirements:*

DMS-REQ-0172: Summit to Base Network Availability

DMS-REQ-0173: Summit to Base Network Reliability

OSS-REQ-0049: Degraded Operational States

## 4.4.5 Summit to Base Network Ownership and Operation

**ID:** DMS-REQ-0175

**Specification:** The Summit to Base communications link shall be owned and operated by LSST and/or the operations entity to ensure responsiveness of support.

#### *Derived from Requirements:*

DMS-REQ-0173: Summit to Base Network Reliability

DMS-REQ-0172: Summit to Base Network Availability

OSS-REQ-0036: Local Autonomous Administration of System Sites

# 4.5 Base Facility

## 4.5.1 Base Facility Infrastructure

**ID:** DMS-REQ-0176

**Specification:** The Base Facility shall provide sufficient computing, storage, and network infrastructure to support buffering and forwarding of all raw and crosstalk-corrected image data to the Archive Facility, a complete copy of the Archive Facility data holdings, and compute facilities to support Commissioning activities.

**Discussion:** The Base Facility is co-located with the Chilean DAC, and also serves as a back-up for the Archive Center in the event of disaster.

Derived from Requirements:

OSS-REQ-0003: The Base Facility

#### 4.5.2 Base Facility Temporary Storage

**ID:** DMS-REQ-0177


**Specification:** The Base Facility shall provide at least a time **minBaseDataStorage** (or half of that amount, redundantly) of raw data storage in the event of Base to Archive Center network outage.

Description	Value	Unit	Name
Low-latency storage buffer capacity, expressed in	14	day	minBaseDataStorage
units of data volume equivalent for a typical day's			
data collection.			

Derived from Requirements:

DMS-REQ-0164: Temporary Storage for Communications Links

OSS-REQ-0053: Base-Archive Connectivity Loss



OSS-REQ-0054: Base Data Buffer

# 4.5.3 Base Facility Co-Location with Existing Facility

**ID:** DMS-REQ-0178

**Specification:** The Base Facility shall be co-located at an existing facility to leverage existing

support and facility resources

Derived from Requirements:

DMS-REQ-0161: Optimization of Cost, Reliability and Availability in Order

OSS-REQ-0006: Sites

# 4.5.4 Commissioning Cluster

**ID: DMS-REQ-0316** 

**Specification:** The Base Facility shall include a compute cluster to be made available to the Systems Engineering group for use in commissioning. Data Management will not administer or otherwise maintain this cluster following hardware installation. The budget for this cluster shall be at least **budgetRelAlertProd** of the budget for Alert Production hardware.


Description	Value	Unit	Name
Budget relative to the cost of the Alert Production	10	percent	budgetRelAlertProd
system.			

#### 4.6 Base to Archive

#### 4.6.1 Base to Archive Network

**ID:** DMS-REQ-0180

**Specification:** The DMS shall provide communications infrastructure between the Base Facility and the Archive Center sufficient to carry scientific data and associated metadata for a given night to support the Alert Production and related Level-1 processing at the Archive



## Center.

## Derived from Requirements:

DMS-REQ-0162: Pipeline Throughput

OSS-REQ-0053: Base-Archive Connectivity Loss OSS-REQ-0055: Base Updating from Archive

## 4.6.2 Base to Archive Network Availability

**ID:** DMS-REQ-0181

**Specification:** The Base to Archive communications shall be highly available, with MTBF > **baseToArchNetMTBF**.

Description	Value	Unit	Name
Mean time between failures, measured over a 1-yr	180	day	baseToArchNetMTBF
period.			

## *Derived from Requirements:*

DMS-REQ-0161: Optimization of Cost, Reliability and Availability in Order

DMS-REQ-0162: Pipeline Throughput

OSS-REQ-0053: Base-Archive Connectivity Loss


## 4.6.3 Base to Archive Network Reliability

**ID:** DMS-REQ-0182

**Specification:** The Base to Archive communications shall be highly reliable, with MTTR < **base-ToArchNetMTTR**.

Description	Value	Unit	Name
Mean time to repair, measured over a 1-yr period.	48	hour	baseToArchNetMTTR

## *Derived from Requirements:*



DMS-REQ-0161: Optimization of Cost, Reliability and Availability in Order

OSS-REQ-0053: Base-Archive Connectivity Loss

## 4.6.4 Base to Archive Network Secondary Link

**ID: DMS-REQ-0183** 

**Specification:** The Base to Archive communications shall provide secondary link or transport mechanism (e.g. protected circuit) for operations support and "catch up" in the event of extended outage. This secondary link shall be capable of "bursting" to at least twice the capacity of the primary link.

Derived from Requirements:

DMS-REQ-0182: Base to Archive Network Reliability DMS-REQ-0181: Base to Archive Network Availability

OSS-REQ-0049: Degraded Operational States

#### 4.7 Archive Center

#### 4.7.1 Archive Center


**ID:** DMS-REQ-0185

**Specification:** The Archive Center shall provide computing, storage, and network infrastructure to support, simultaneously: nightly processing including image processing, detection, association, and moving object pipelines, and the generation of all time-critical data products, i.e. alerts; the data release production, including Level-2 data product creation, permanent storage for all data products (with provenance), including federated Level-3 products; and serve data for replication to data centers and end user sites.

*Derived from Requirements:* 

DMS-REQ-0163: Re-processing Capacity OSS-REQ-0004: The Archive Facility

their provisions waived without prior approval.



# 4.7.2 Archive Center Disaster Recovery

**ID: DMS-REQ-0186** 

**Specification:** The Archive Center shall provide disaster recovery support preventing loss of LSST data in the case of infrastructure or facility-threatening events. This support shall enable recovery of all LSST archived data from backed up sources, including Data Access Centers.

Derived from Requirements:

DMS-REQ-0161: Optimization of Cost, Reliability and Availability in Order

OSS-REQ-0176: Data Access

## 4.7.3 Archive Center Co-Location with Existing Facility

**ID: DMS-REQ-0187** 

Specification: The Archive Center shall be hosted at an existing NSF/DOE-funded supercom-

puting center.

Derived from Requirements:

DMS-REQ-0161: Optimization of Cost, Reliability and Availability in Order


OSS-REQ-0022: Archive Site

#### 4.8 Archive to Data Access Center

#### 4.8.1 Archive to Data Access Center Network

**ID:** DMS-REQ-0188

**Specification:** The DMS shall provide communications infrastructure between the Archive Center and Data Access Centers sufficient to carry scientific data and associated metadata in support of community and EPO access. Aggregate bandwidth for data transfers from the Archive Center to Data Centers shall be at least **archToDacBandwidth**.



Description	Value	Unit	Name
Aggregate bandwidth capacity for data transfers	10000	megabit	archToDacBandwidth
between the Archive and Data Access Centers.		per	
		second	

## 4.8.2 Archive to Data Access Center Network Availability

**ID:** DMS-REQ-0189

**Specification:** The Archive to Data Access Center communications shall be highly available, with MTBF > archToDacNetMTBF.

Description	Value	Unit	Name
Mean Time Between Failures for data link between	180	day	archToDacNetMTBF
Archive and DACs, averaged over a one-year pe-			
riod.			

# Derived from Requirements:

DMS-REQ-0161: Optimization of Cost, Reliability and Availability in Order

# 4.8.3 Archive to Data Access Center Network Reliability


**ID:** DMS-REQ-0190

**Specification:** The Archive to Data Access Center communications shall be highly reliable, with MTTR < archToDacNetMTTR.

Description	Value	Unit	Name
Mean time to repair, measured over a 1-yr period.	48	hour	archToDacNetMTTR

## Derived from Requirements:

DMS-REQ-0161: Optimization of Cost, Reliability and Availability in Order



# 4.8.4 Archive to Data Access Center Network Secondary Link

**ID: DMS-REQ-0191** 

**Specification:** The Archive to Data Access Center communications shall provide secondary link or transport mechanism (e.g. protected circuit) for operations support and "catch up" in the event of extended outage.

Derived from Requirements:

DMS-REQ-0189: Archive to Data Access Center Network Availability DMS-REQ-0190: Archive to Data Access Center Network Reliability

#### 4.9 Data Access Center

#### 4.9.1 Data Access Centers

**ID:** DMS-REQ-0193

**Specification:** The Data Access Centers shall provide computing, storage, and network infrastructure to support open access to LSST data products (with provenance) by end users.

*Derived from Requirements:* 


OSS-REQ-0004: The Archive Facility

## 4.9.2 Data Access Center Simultaneous Connections

**ID:** DMS-REQ-0194

**Specification:** At least **dacMinConnections** simultaneous connections shall be supported at each Data Access Center.

Description	Value	Unit	Name
Minimum simultaneous connections to end-users.	300	integer	dacMinConnections



# 4.9.3 Access to catalogs for external Level 3 processing

**ID:** DMS-REQ-0122

**Specification:** The DMS shall facilitate Level 3 catalog processing that may take place at external facilities outside the DACs. This will principally be by facilitating the export of catalogs and the provision of tools for maintaining and validating exported data.

Derived from Requirements:

OSS-REQ-0140: Production

OSS-REQ-0180: Data Products Query and Download Availability

#### 4.9.4 Access to images for external Level 3 processing

**ID: DMS-REQ-0126** 

**Specification:** The DMS shall facilitate Level 3 image processing that may take place at external facilities outside the DACs. This will principally be by facilitating the export of image datasets and the provision of tools for maintaining and validating exported data.

Derived from Requirements:

OSS-REO-0140: Production

OSS-REQ-0180: Data Products Query and Download Availability

## 4.9.5 Access to input catalogs for DAC-based Level 3 processing

**ID: DMS-REQ-0123** 

**Specification:** The DMS shall provide access to all Level 1 and Level 2 catalog products through the LSST project's Data Access Centers, and any others that have been established and funded, for Level 3 processing that takes place at the DACs.

*Derived from Requirements:* 

OSS-REQ-0140: Production

# 4.9.6 Access to input images for DAC-based Level 3 processing

**ID:** DMS-REQ-0127

**Specification:** The DMS shall provide access to all Level 1 and Level 2 image products through the LSST project's Data Access Centers, and any others that have been established and funded, for Level 3 processing that takes place at the DACs.

*Derived from Requirements:* 

OSS-REQ-0140: Production

# 4.9.7 Federation with external catalogs

**ID:** DMS-REQ-0124

**Specification:** The DMS shall provide a means for federating Level 1, 2, and 3 catalogs with externally provided catalogs, for joint analysis. The DMS shall provide specifications for how external data must be provided in order for this to be achieved. The DMS shall strive to support community standards in this regard, including, but not limited to, virtual observatory facilities that may be available during the project lifetime.

Derived from Requirements:

DMS-REQ-0125: Software framework for Level 3 catalog processing

OSS-REQ-0140: Production

## 4.9.8 Data Access Center Geographical Distribution

**ID:** DMS-REQ-0196

Specification: The Data Access Centers will be hosted at facilities selected in at least the U.S. and the observatory host country to permit widest possible access to LSST data with the fewest possible network hops.



## Derived from Requirements:

DMS-REQ-0193: Data Access Centers

OSS-REQ-0021: Base Site OSS-REQ-0022: Archive Site

#### 4.9.9 No Limit on Data Access Centers

**ID:** DMS-REQ-0197

**Specification:** The number of Data Access Centers shall be limited only by available internal or external funding. No architectural constraints will be placed on the DMS that prohibit the addition of Data Access Centers at any time, subject to funding.


#### Derived from Requirements:

DMS-REQ-0193: Data Access Centers

OSS-REQ-0021: Base Site OSS-REQ-0022: Archive Site

# References

- [1] **[LSE-39]**, Claver, C., Dubois-Felsmann, G., 2010, *LSST Document Tree*, LSE-39, URL https://ls.st/LSE-39
- [2] **[LSE-29]**, Claver, C.F., The LSST Systems Engineering Integrated Project Team, 2016, *LSST System Requirements*, LSE-29, URL https://ls.st/LSE-29
- [3] **[LSE-30]**, Claver, C.F., The LSST Systems Engineering Integrated Project Team, 2016, *LSST System Requirements*, LSE-30, URL https://ls.st/LSE-30
- [4] **[LSE-69]**, Dubois-Felsmann, G., 2014, *Interface between the Camera and Data Management*, LSE-69, URL https://ls.st/LSE-69
- [5] **[LSE-68]**, Dubois-Felsmann, G., 2015, *Camera Data Acquisition Interface*, LSE-68, URL https://ls.st/LSE-68



- [6] **[LPM-17]**, Ivezić, Ž., The LSST Science Collaboration, 2011, *LSST Science Requirements Document*, LPM-17, URL https://ls.st/LPM-17
- [7] **[LSE-131]**, Jacoby, S., Emmons, B., Selvy, B., 2017, *Interface between Data Management and Education and Public Outreach*, LSE-131, URL https://ls.st/LSE-131
- [8] **[LSE-163]**, Juric, M., et al., 2017, LSST Data Products Definition Document, LSE-163, URL https://ls.st/LSE-163